

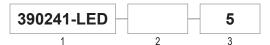
241 LED LED HAZARDOUS BOOTH LIGHTING

Paint Spray Booths • Prep Areas • Inspection Areas • Laboratories

The 241 Series is an ideal product for a multitude of areas including Paint Spray Booths, Prep Areas, Inspection Areas, Sanding or Machining Areas, even where Grain or Coal Dust may be a concern. This 4 LED tube lamp 4' fixture is available with T8 LED replacement tube lamps. This fixture series can be built with low and standard ballast factor ballasts and is available with 5,000K LED tube lamps. This series carries multiple listings from UL and ETL for Class I Div. 2 and Class II Div. 2 applications. Must be mounted hinge side up. LED Tube Lamps and 8 Ft. wire whip included.







| 1 SERIES | 2 SOURCE | 3 CCT |
|--|--|------------------|
| 390241-LED: 4 LED Tube Lamp Fixture | L: Low Output Factor (64W) S: Standard Output Factor (70W) H: High Output Factor (97W) | 5: 5,000K |

CERTIFICATIONS

UL844 / CSA-C22. 2 No.137 (Hazardous) CI D2, Grps A,B,C,D CII D2, Grps F,G Paint Spray Listed T Code: CI D2 & CII D2=T3C UL1598 / CSA-C22.2 No.250 (Wet/Damp) Lumen Maintenance (L70) >50,000 hrs. (lamps only) CRI >80 -18°C to 40°C Ambient

CONSTRUCTION

20 gauge white powder coated steel housing Hinged, rear access panel Tempered glass panel Silicone free gaskets 4 Ft. length (nominal) 1/2" NPT Hub Weight: 46.5 lbs.

ELECTRICAL

120-277VAC 8Ft. 3-wire whip (standard)


FEATURES

Hinged rear access for easy lamp replacement 40%+ energy savings compared to F32 T8 lamps LED tube lamps included 5 year warranty

PERFORMANCE

| | | Voltage (VAC) | Input Current | Wattage | Lumen Output* (Lm) |
|------------|--------|---------------|---------------|---------|--------------------|
| SERIES | Source | 50/60Hz | (A) | (W) | 5,000K |
| 390241-LED | L | 120-277 | .5423 | 64 | 5860 |
| | S | | .5926 | 70 | 6500 |
| | н | | .8235 | 97 | 8400 |
| | | | | | |

* Nominal values



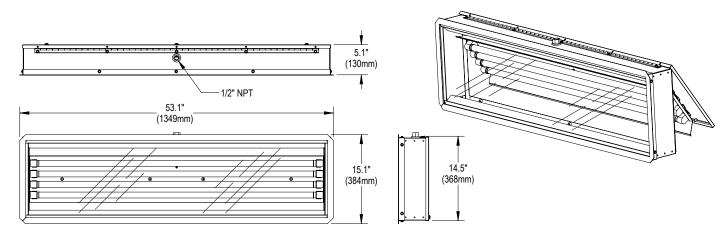


241 LED

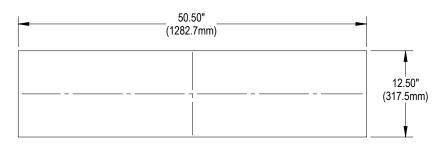
LED HAZARDOUS BOOTH LIGHTING

Paint Spray Booths • Prep Areas • Inspection Areas • Laboratories

DIMENSIONS (NOMINAL)



PANEL CUTOUT DIMENSIONS (ACTUAL)



MOUNTING KIT (KIT #4692, ORDERED SEPARATELY, FIELD ASSEMBLY REQUIRED)

