

400 LED

LED HAZARDOUS BOOTH LIGHTING

Paint and Powder Booths • Blast Booths • Clean Rooms • Prep • Sanding

The 400 Series Rear Access fixture is an ideal paint spray booth product when a rear access fixture is desired. The 400 Series is also a vapor proof product with an ETL listing of Class I Division 2 rating. This 4Ft. fixture is available with 2, 4 and 6 LED tube lamp options, can be built with low and standard output factor drivers and is available with 5,000K CCT. LED tube lamps and 8Ft. wire whip included.







1 SERIES	2 SOURCE	3 CCT
421: 2 LED Tube Lamps 441: 4 LED Tube Lamps 461: 6 LED Tube Lamps	L: Low Output Factor* S: Standard Output Factor H: High Output Factor	5: 5,000K
	*only available with 390441-LED (4 LED Tube Lamps)	

CERTIFICATIONS

UL844 / CSA-C22.2 No.137 (Hazardous) CI D2, Grps A,B,C,D CII D2, Grps F,G T Code: CI D2 & CII D2=T3C Paint Spray Listed UL1598 / CSA-C22.2 No.250 (Wet/Damp) Lumen Maintenance (L70): >50,000 hrs. (lamps only) CRI >80 -18°C to 40°C Ambient NFPA33

CONSTRUCTION

20 gauge white powder coated steel housing Hinged, rear access panel Silicone free gaskets 4 Ft. length (nominal) Clear tempered glass panel 1/2" NPT Hub Weights: Min: 36 lbs. / Max: 56 lbs.

ELECTRICAL

120-277VAC 8Ft. 3-wire whip (standard)

FEATURES

Recess mount - Rear access 40%+ energy savings compared to F32 T8 lamps LED tube lamps included 5 year warranty

PERFORMANCE

		Voltage (VAC)	Input Current	Wattage	Lumen Output* (Lm)
SERIES	Source	50/60Hz	(A)	(W)	5,000K
	L	_	n/a		
390421-LED	S		.2913	35	3250
	Н		.4118	49	4010
390441-LED	L	120-277	.5423	64	5470
	S		.5926	70	6150
	Н		.8235	97	8550
390461-LED	L			n/a	
	S		.8838	105	10070
	Н		1.2253	145	13310
					* Nominal values



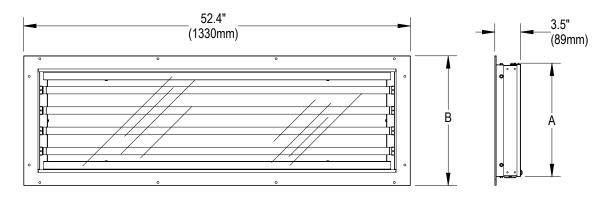


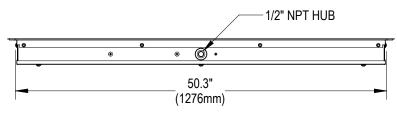
400 LED

LED HAZARDOUS BOOTH LIGHTING

Paint and Powder Booths • Blast Booths • Clean Rooms • Prep • Sanding

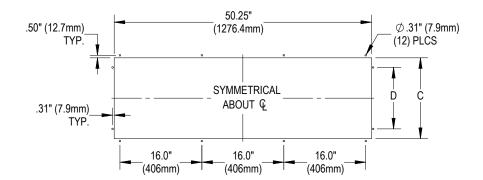
DIMENSIONS (NOMINAL)





	Dimensions* (in./mm)		
Series	Α	В	
390421-LED	10.5" / 267	12.5" / 318	
390441-LED	15.50" / 394	17.5" / 445	
390461-LED	20.50" / 521	22.5" / 572	
	* Nominal dimensions		

PANEL CUTOUT DIMENSIONS (ACTUAL)



	Dimensions* (in./mm)		
Series	С	D	
390421-LED	10.75" / 273	7.0" / 178	
390441-LED	15.75" / 400	12.0" / 305	
390461-LED	20.75" / 527	17.0" / 432	
	* Actual dimensions		

